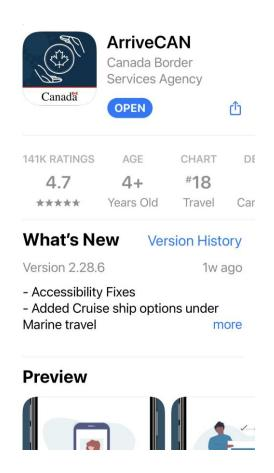
### ArriveCAN Guide





# Download the App



- For iOS devices, use the Apple App Store (requires iOS 12 or above)
- For Android devices, use the Google Play Store (requires Android 6 or above)



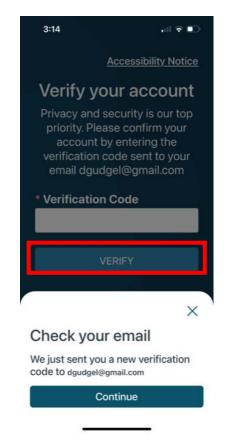
#### Create an Account













### Add a Traveler

#### Let's add a traveller

Add your travel document and vaccine information to make future submissions quicker. You can edit, delete and add additional travellers at any time. Once you've successfully registered a traveller, you will need to complete your ArriveCAN form.


Here's what you'll need:

- Travel document

  Register a travel document e.g.
  passport, NEXUS card, Permanent
  Resident card, etc.
- Proof of vaccination
  Upload proof of vaccination
- Start your ArriveCAN form Submit your travel and quarantine information, and obtain an ArriveCAN e-receipt prior to entry

I'll do it later





#### **Privacy Notice Saved Traveller**

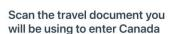
While the information provided in the ArriveCan app is mandatory, you have the option to save some elements of your personal information in a voluntary Saved Traveller Profile, if you have planned travel to Canada in the near future. This information may be voluntarily provided electronically and saved to your profile prior to entry to Canada.

The personal information you voluntarily provide for the Saved Traveller Profile is governed in accordance with the *Privacy Act* and is collected pursuant to the *Quarantine Act* and the Emergency Orders made under it, the Quarantine Program (authorized under the *Quarantine Act*) and for









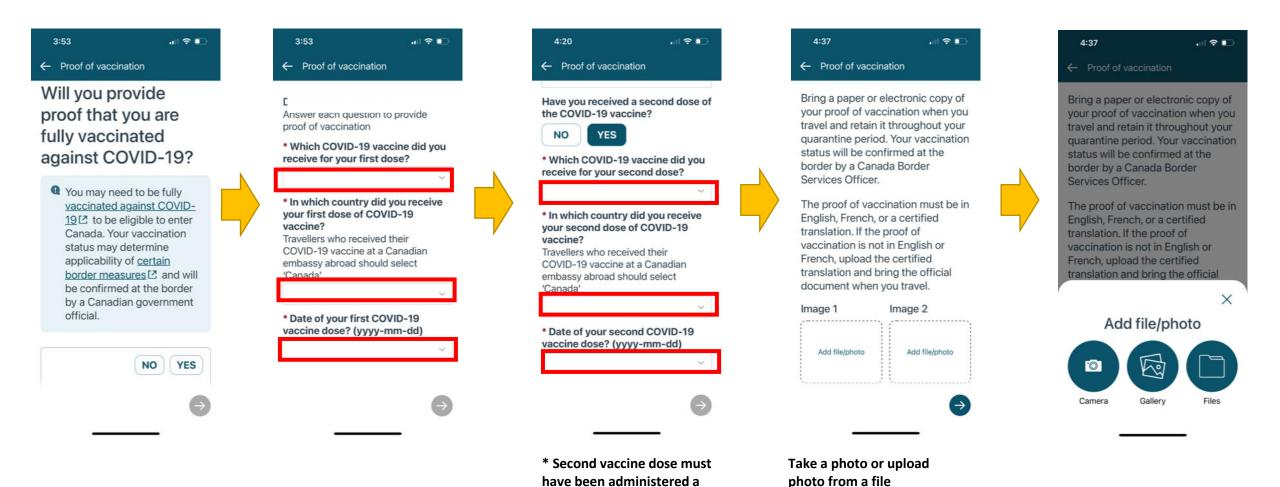
- Passport
- NEXUS Proximity Card
- Canadian Permanent Resident Card
- Enhanced Drivers Licence
- US Permanent Resident Card
- Certificate of Indian Status
- Secure Certificate of Indian Status

**Enter Manually** 





### **Enter Proof of Vaccination**



minimum of 2 weeks in

advance of travel

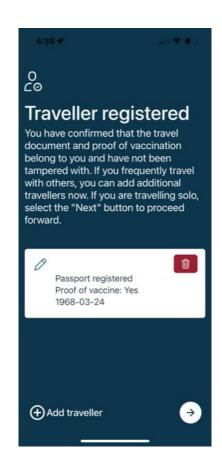
KENMORE AIR

Flying the Pacific Northwest Since 1946

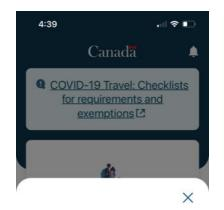
Flying the Pacific Northwest Since 1946

Flying the Pacific Northwest Since 1946

## Traveler Registration







Great, you're all set! Would you like to start your ArriveCAN form now?

All travellers entering Canada are required to submit their travel and quarantine information, and obtain an ArriveCAN e-receipt prior to entry.

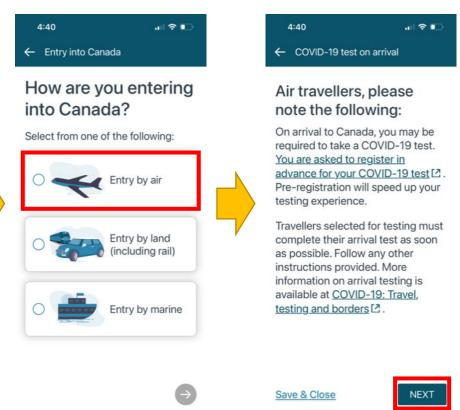


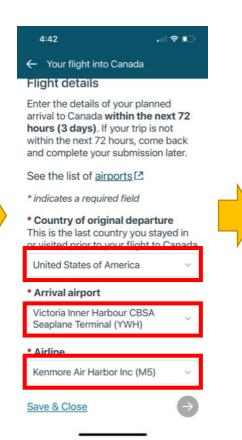


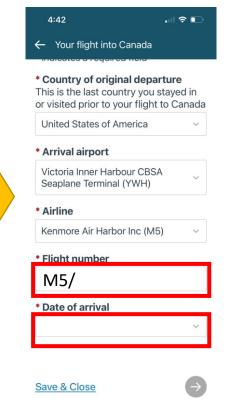
## Trip Information



Save & Close





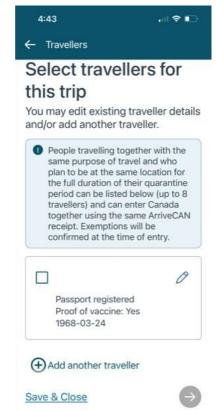


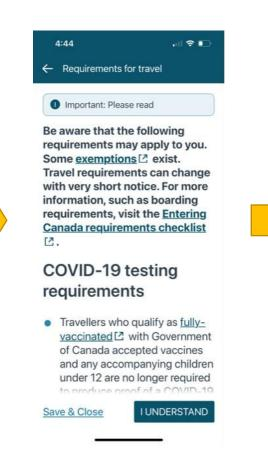


### Traveler Information



You'll need to provide a number where you may be reached <a href="WHILE">WHILE</a> traveling in Canada



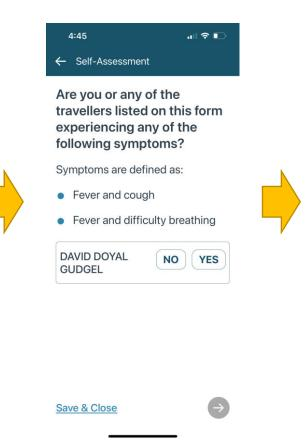


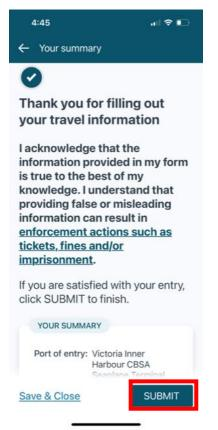




## Self-Assessment







Please ensure that all of your information is accurate prior to submitting. You may edit any entered information by tapping the back arrow to access previous pages. If it's all accurate, tap Submit.



# You're Ready to Fly!



